# TANDEM plus BLUMOTION 9" concealed runners

Supplement to TANDEM 4026.05.06

# Application

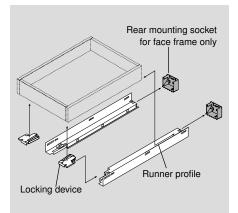


# Description

- 229mm length for 9" drawers
- Full extension concealed runners with BLUMOTION
- Rear tilt adjustment
- Concealed roller carriages with permanently lubricated synthetic rollers create a smooth running action
- Locking devices enable easy drawer insertion and removal
- Force guided right side and  $\pm 1.5$  (1/16") tolerance compensating left side
- Dynamic weight capacity of 75 lb
- Static weight capacity of 100 lb

Dart No


# **Basic components**



## **TANDEM plus BLUMOTION Profiles (right & left)**

BLUMOTION Diside	Max. drawer material	For overall cabinet depth	Profile length	Drawer length	Part No.
Sa Sta	<b>16</b> (5/8")	<b>305</b> (12")	<b>258</b> (10-5/32")	<b>229</b> (9")	562H2290B10
	<b>19</b> (3/4")	<b>305</b> (12")	<b>258</b> (10-5/32")	<b>229</b> (9")	562F2290B10
One set required per drawer		1	nstallation screw	(wood)	707N
		I	nstallation screw	/ (system)	661.1300HG


## Standard locking device



- One right and one left required per drawer - Minimum interior drawer width **121** (4-3/4")
- Height adjustable +**3** (1/8")
- Mounts with two #6 truss head screws

	Fall NO.
Right locking device	T51.1700.04 R
Left locking device	T51.1700.04 L
Installation screw	612TH

#### Vertical mount locking device



- One right and one left required per drawer
  Minimum interior drawer width **121** (4-3/4")
  Height adjustable +**3** (1/8")
- Mounts with two #6 flat head wood screws

	Part No.
Right locking device	T51.1700.20 R
Left locking device	T51.1700.20 L
Installation screw	606N

- For interior cabinet depth

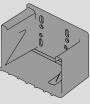
Two required per drawerSide-to-side self-alignment

Non-handed socket

Installation screw

283 (11-5/32") - 299 (11-25/32")

Rear mounting socket for frame cabinets





Part No.

612TF

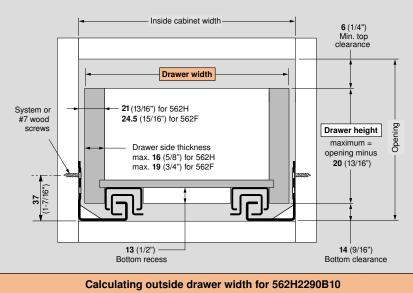
295.3700.22

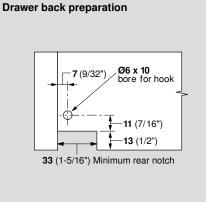
Dimensions in millimeters (inch equivalents as noted) Subject to technical modifications without notice. © 2007

Printed in the USA

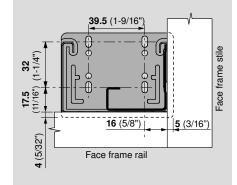
# **Specifications**

## Drawer size and position





## **Rear socket position**



NOTE: For frame installation. Min. 3 screws per socket.

Example: For 21" inside cabinet width and a 3/4" thick drawer, 21" minus 7/16" = 20-9/16" drawer width

Calculating outside drawer width for 562F2290B10

19 (3/4")

11 (7/16")

**15** (19/32")

12 (15/32")

14 (9/16")

14 (9/16")

18 (23/32")

13 (1/2")

13 (1/2")

16 (5/8")

16 (5/8")

10 (3/8")

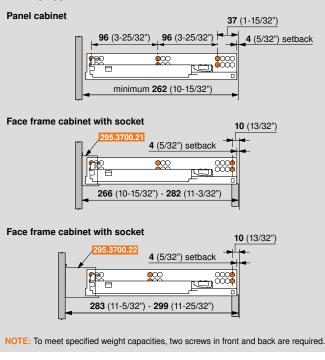
## **Overlay application**

For drawer side thickness

For drawer side thickness

Deduct from inside cabinet width

Deduct from inside cabinet width



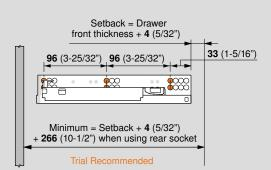
## Inset application

17 (21/32")

14 (9/16")

12 (15/32")

18 (23/32"



NOTE: To meet specified weight capacities, two screws in front and back are required.



Dimensions in millimeters (inch equivalents as noted) Subject to technical modifications without notice. © 2007